SPECIFICATION FOR APPROVAL

CUSTOMER							
CUSTOMER'S PART NO.							
DESCRIPTION	RJ45 ICM(W/O Transformer 1port)						
WITMAG'S PART NO.	RJ-101Z12	REV. A					
WITMAG'S OLD P/N							
ISSUE NO.							
ISSUE DATE.	OCT.18,2019						
APPROVED							
REJECTED							
APPROVED UNDER THE CONDITIONS:							
Shenzhen Witmag Electronics Co.,ltd							
Add:5th Floor,B4 Buliding, Huafeng Guantian Science Park, Shiyan Street, Baoan District, Shenzhen City							
Tel: +86 755-36921672/36922 E-mail:sales@witmag.com.c		863					
Web:Http://www.witmag.com	n.cn Http://www.witmag.	.cn					
Note:							
1. This specification is the proprietary of Shenzhen witmag Electronics Co.,ltd							

- and is not allowed to be revealed to third party without any written approval.
- 2. This specification is valid within 1 year before approval, and for any updated specification information required, please contact with Witmag's sales window before order releases.

SPECIFICATION FOR APPROVAL

CUSTOM	IER PART NO:				Rev.:A
WITMAG PART NO:RJ-101Z12 PART NAME:RJ45 ICM(W/O Transformer 1port)					ROHS
Revision	Description	Drawn	Designed	Approved	Issue date
Α	New Release		HeWei	WangHaiping	OCT.18,2019

SPECIFICATION FOR APPROVAL

CUSTOMER PART NO:

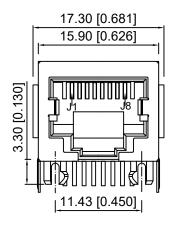
WITMAG PART NO:RJ-101Z12

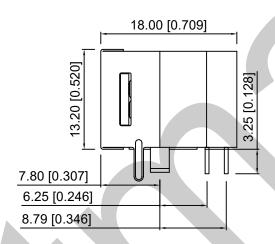
PART NAME:RJ45 ICM(W/O Transformer 1port)

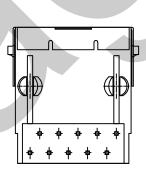
Rev.:A

Mechanical Dimension and Recommended PWB Layout

♦ Mechanical Dimension

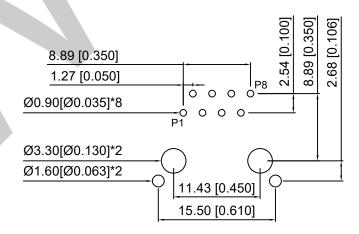






Dimensions:mm[Inchs]
Unless otherwise specified,All dimensions tolerance is ±0.25[0.010]

♦ Recommended PWB Layout



Dimensions:mm[Inchs]
Unless otherwise specified,All dimensions tolerance is ±0.25[0.010]

SPECIFICATION FOR APPROVAL

CUSTOMER PART NO:

WITMAG PART NO:RJ-101Z12

PART NAME:RJ45 ICM(W/O Transformer 1port)



Circuit Schematic and Note

◆ Circuit Schematic



♦ Note:

- 1. Connector material:
 - Housing:glass filled polyester UL94 V-0
 - Shield:0.20mm thickness copper alloy with nickel plated.
 - Contact(Round PINØ0.46mm):Phosphor Bronze
 - Contact plating:selective gold,gold flash min in contact area
- 2. RJ45 cavities conform to FCC rules regulation part 68
- 3. The part is recommended for wave solding process peak soldering temperatures is 260°C max,5 secs max
- 4. Operating Temperature:0°C to +70°C
- 5. Storage Temperature:-40°C to +85°C
- 6. Electronical Specifications

Voltage Rating:125VAC

Current Rating: 1.5AMP

Contact Resistance:30 MILLIOHMS MAX

Insulation Resistance:500 MEGOHMS MIN @ 500VDC

Dielectric withstanding voltage:1000VAC RMS 50Hz OR 60Hz FOR 1MIN